

Offers over: £525,000





■ 1 Bedroom (s)

☐ 1 Bathroom (s) ☐ Leasehold

An impressive one bedroom apartment, spanning an approximate 452 square feet of accommodation, situated in a sought after riverside development by Berkeley Homes. The property comprises a spacious bedroom with fitted wardrobes, a modern bathroom, a stylish open-plan reception room with dining area and access to a private balcony & state-of-the-art kitchen. The interior features fitted Siemens appliances, mood lighting, wooden flooring, underfloor heating, floor-to-ceiling windows & two utility/storage cupboards.

Battersea Reach is a sought after riverside development by Berkeley Homes, located in close proximity to both Wandsworth Town & Clapham Junction. Residents benefit from 24 hour concierge & a private gymnasium, as well as onsite amenities like Tesco Express, Young's Bar & Restaurant, Edible Foods Café, Yue float wellness centre, healthcare clinic & beauty salon.


Battersea Reach is positioned close to fast and convenient transport routes. A short walk to Wandsworth Town station and Clapham Junction both offering quick and direct routes to Waterloo station and the underground network, national rail services and international connections from St Pancras.









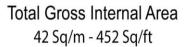


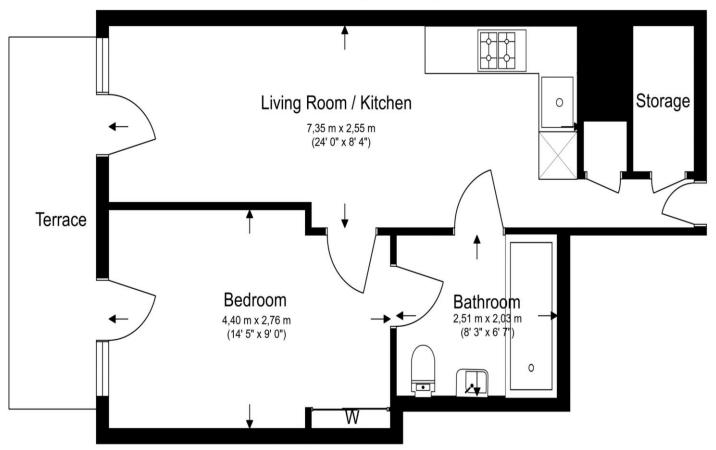


Property Features:

- One Bedroom
- Sixth Floor
- Balcony with River Views
- 452 Square Feet (Approx.)
- Underfloor Heating
- Landscape Communal Gardens
- Residents' Gym
- Porter
- Wandsworth Town Station (0.5 miles)







Floor Plan measurements are approximate and are for illustrative purposes only. While we do not doubt the floor plans accuracy, we make no guarantee, warranty or representation as to the accuracy and completeness of the floor plan.

Energy	Efficiency	/ Rat	ing			
					Current	Potential
THE RESERVE OF THE PARTY OF THE	icient - lower run	ning cos	sts			
(92+) A						
(81-91)	В				84	84
(69-80)	C					
(55-68)	D)				
(39-54)		E				
(21-38)			F			
(1-20)			G			
Not energy effic	cient - higher run	ning cos	ts			
England,	Scotland	& W	ales	_	U Directiv	THE RESERVE OF THE PERSON NAMED IN COLUMN 1



Terms & Conditions:

These particulars are for guidance purposes only and do not form part of an offer or contract.

Offers over: £525,000

Leasehold Tenure:

Expires 01/11/3003

Approximately 979 Years Remaining

Ground Rent: £400 (per annum)

Next review: 2040

Increase: In line with RPI for the relevant year

Service Charge: £2819 (per annum)

To June 2024

Anticipated Rent: £1,830 pcm

Approx. 4.2 % Yield

Viewings:

All viewings are by appointment only through our Nine Elms Office.

Our reference: KEN230097

T: 020 7938 3522

E: nineelms.sales@benhams.com

W: www.benhams.com

Disclaimer: These particulars are for guidance purposes only and do not form part of an offer or contract. Whilst care has been taken in their preparation, Benham and Reeves or the vendor shall not be held responsible for any inaccuracies. You should not rely on statements by Benham and Reeves Ltd in the particulars or by word of mouth or in writing as being factually accurate about the property, its condition or its value. Any areas, measurements or distances are approximate. The text, photographs and plans are for guidance only. The photographs appearing in these particulars show only certain parts of the property at the time when the photographs were taken. It should not be assumed that the property has all or any of the necessary planning permission, building regulation consent approval or other required consents for it previous, present or future intended usage. Any intending purchasers must satisfy themselves by inspection or by taking appropriate professional advice. Benham and Reeves Ltd has not rested any of the equipment, fittings or facilities.





