

Asking Price: £1,350,000





■ 3 Bedroom (s)

A superb three bedroom, two bathroom apartment comprising 1216 sq.ft. / 112.9 sq.m. of accommodation arranged over the 4th floor of this sought-after purpose-built block located on the well-known Abbey Road.


The apartment is offered in excellent decorative order with a quality fitted kitchen and bathrooms. The principal bedroom features a luxury en-suite bathroom with a fitted bath with built-in TV, separate shower unit, twin sinks and a w.c. There are two further double bedrooms and a family bathroom. The generously proportioned reception room has a fitted wall unit with integrated TV. The fully-fitted and designed kitchen is separate from the living space.

Manor Apartments was renovated in 2011 and therefore benefits from smart communal parts with a passenger lift.

Superbly located with transport links that are in close proximity, including St. John's Wood Underground station (Jubilee line), Maida Vale (Bakerloo line) in addition to the nearby shops and restaurants located on Abbey Road and Blenheim Terrace.






















Property Features:

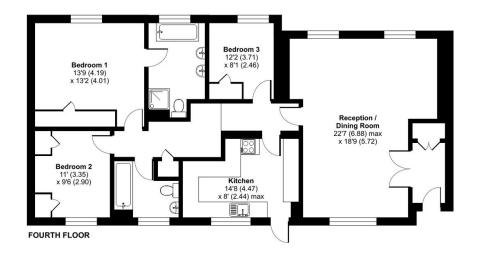
- 3 Double Bedrooms
- Luxury En-Suite Bathroom
- Family Bathroom
- 22' Reception Room
- Separate 14' Fitted Kitchen
- Lift
- Residents Parking Zone
- Chain Free

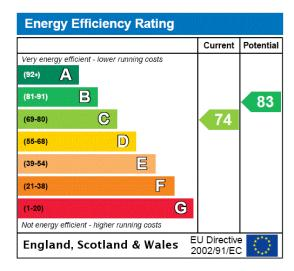


Abbey Road, St John's Wood, NW8

Approximate Area = 1216 sq ft / 112.9 sq m
For identification only - Not to scale









Terms & Conditions:

These particulars are for guidance purposes only and do not form part of an offer or contract.

Asking Price: £1,350,000

Tenure: Leasehold

Expires 31/12/3000

Approximately 975 Years Remaining

Ground Rent: £600.00 (per annum)

Service Charge: £5,600.00 (per annum)

Viewings:

All viewings are by appointment only through our Hampstead Office.

Our reference: HAM250030

T: 020 7435 9681

E: hampstead.sales@benhams.com

W: www.benhams.com

Disclaimer: These particulars are for guidance purposes only and do not form part of an offer or contract. Whilst care has been taken in their preparation, Benham and Reeves or the vendor shall not be held responsible for any inaccuracies. You should not rely on statements by Benham and Reeves Ltd in the particulars or by word of mouth or in writing as being factually accurate about the property, its condition or its value. Any areas, measurements or distances are approximate. The text, photographs and plans are for guidance only. The photographs appearing in these particulars show only certain parts of the property at the time when the photographs were taken. It should not be assumed that the property has all or any of the necessary planning permission, building regulation consent approval or other required consents for it previous, present or future intended usage. Any intending purchasers must satisfy themselves by inspection or by taking appropriate professional advice. Benham and Reeves Ltd has not rested any of the equipment, fittings or facilities.

London | Canary Wharf | City | Colindale | Dartmouth Park | Ealing | Fulham | Hampstead Hammersmith | Highgate | Hyde Park | Kensington | Kew | Knightsbridge | Nine Elms Surrey Quays | Shoreditch | Wembley | Wapping | White City | Woolwich







