



Benham & Reeves

Salisbury House, Palmer Road, SW11

£900 per week, £3,900 per month + fees

 2 Bedrooms  2 Bathrooms  Furnished

A stylish 6th floor apartment situated within a luxury development with state of the art facilities, located in Zone 1 and offering excellent links in both train and tube stations under 5 minutes' walk.

Please [click here](#) for full detail

Property features

Furnished | Two double bedrooms | Two bathrooms | Balcony | Air cooling | EPC-B | 24 hour concierge | Swimming Pool | Spa facilities | Battersea Park Station

For more information about this property,
please call our Nine Elms branch on



020 3282 3700

Redress & Client Money Protection :

Benham and Reeves are members of The Property Ombudsman redress scheme and have Client Money protection with ARLA Propertymark. You can find more information on our website at <https://www.benhamandreeves.com/membership/>



Benham & Reeves



Salisbury House, Palmer Road, SW11

£900 per week, £3,900 per month + fees


www.benhams.com

8th Floor
Approx gross internal area: 860sq/ft - 80sq/m



Kitchen	2400mm x 3795mm	7'10" x 12'5"
Living/Dining Area	3900mm x 3822mm	12'10" x 12'6"
Master Bedroom	4765mm x 3450mm	15'8" x 10'8"
Bedroom 2	3565mm x 3055mm	11'8" x 10'0"
Balcony	1950mm x 3690mm	6'5" x 12'1"

Whilst every attempt has been made to ensure the accuracy of the floor plan contained here, measurements of doors, windows, rooms and any other items are approximate and no responsibility is taken for any error, omission, or mis-statement. This plan is for illustrative purposes only and should be used as such by any prospective purchaser. The services, systems and appliances shown have not been tested and no guarantee as to their operability or efficiency can be given.
Made with Metropac (2016)

Energy Efficiency Rating		
	Current	Potential
Very energy efficient - lower running costs		
(92-100) A		
(81-91) B	84	84
(69-80) C		
(55-68) D		
(39-54) E		
(21-38) F		
(1-20) G		
Not energy efficient - higher running costs		
England & Wales		EU Directive 2002/91/EC 

London branches open six days a week Mon - Sat

Canary Wharf | City | Colindale | Dartmouth Park | Ealing | Fulham
Hammersmith | Hampstead | Highgate | Hyde Park | Kensington | Kew
Knightsbridge | Nine Elms | Shoreditch | Southall | Surrey Quays
Wapping | Wembley | White City | Woolwich

International offices

China | Hong Kong SAR | India | Indonesia | Qatar | Malaysia | Middle East | Pakistan
Singapore | South Africa | Thailand | Turkey



Benham & Reeves